



Fire-Rated Narrow Profile Steel Doors & FramesFire Rating: 60/90/120 Minutes

Fireframes® Heat Barrier Series doors and frames combined with Fireglass®, provides a barrier to radiant and conductive heat transfer. Incorporating precise engineering, the system also allows full-lite fire doors for aesthetic or security reasons.

FEATURES

- Fire-ratings of 60-120 minutes with required hose stream test
- Narrow steel profiles
- Full-lite doors available in single leaf or double leaf design
- Modular system that can incorporate 60/90 minute full-lite temperature rise doors
- Can incorporate large individual panes of Fireglass fire-resistive-rated glass, comprised of Pilkington Optiwhite™ glass and clear intumescent interlayers
- Frames supplied "K-D" (knock-down) ready for installation or welded depending on application

- Unrestricted glazing area for use in locations where total glazing exceeds 25% of wall area
- Durable steel frames ensure low maintenance system
- Door hardware available to fit functional requirements. Check with TGP for compatibility
- Finish painted at the factory to match desired color scheme
- Easy installation similar to typical storefront systems
- Passes wall assembly test standard UL 263/ ASTM E-119 for 60 and 120 minute ratings



BIM 3D Model Available



UL Classified & Labeled



Fire-Rated



Hose Stream Tested



Heat Barrier



Positive Pressure Tested

LISTINGS/STANDARDS

Classified and labeled by Underwriters Laboratories Inc.® and Underwriters Laboratories of Canada. File numbers R19207 (doors), R25229 (windows), R25274 (walls), design number U533 (W474 Canada). Tests performed in accordance with:

UL9	NFPA 251	CAN/ULC-S101	ASTM E119
UL 10B	NFPA 252	CAN/ULC-S104	
UL 10C	NFPA 257	CAN/ULC-S106	
UL 263			
UL 752 (110 mm frame)			

SPECIFICATIONS

Complete 3-part CSI format specifications are available online at fireglass.com, or by calling 800.426.0279.

FRAMING

RATING	MAX. EXPOSED GLASS AREA PER PIECE	MAX. EXPOSED GLASS DIMENSION		
60 min.	7,442 in ² (4.80 m ²)	118-1/8" (3.00 m)		
90 min.	3,724 in ² (2.40 m ²)	96" (2.44 m)		
120 min.	3,730 in ² (2.41 m ²)	111" (2.81 m)		

DOORS

RATING	MAX. SINGLE DOOR LEAF SIZE	MAX. EXPOSED GLASS SIZE PER PIECE
60 min.	48-7/8" x 95-15/16" (1.24 m x 2.44 m)	41-5/8" x 89-3/4" (1.06 m x 2.28 m)
90 min.	48-7/8" x 95-15/16" (1.24 m x 2.44 m)	41-5/8" x 89-3/4" (1.06 m x 2.28 m)

Note: Individual lite sizes cannot exceed "Max. Exposed Area" shown above.

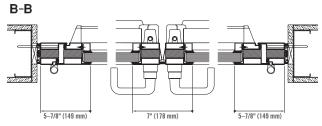


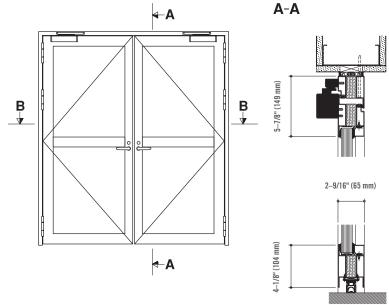
DOOR DETAILS

All door hardware for Fireframes Heat Barrier Series doors is supplied by Technical Glass Products. Please contact TGP regarding your individual hardware requirements.

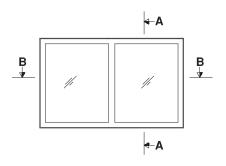
Standard hardware may include:

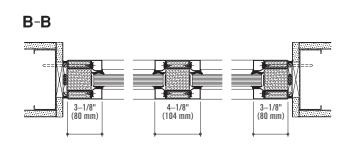
- Hinges
- Surface mounted closers
- · Single mortise lock
- Panic hardware
- Tall bottom rails

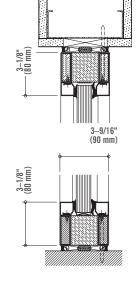




WINDOW DETAILS







A-A